

Warning!

Please read the user manual included in this work as it contains important information related with safety of installation and use of the device.

Only persons who read the user manual may use the device.

The user manual must be kept because it may be required in the future. The device is to be used exclusively for purposes specified in this user manual.

The device must be unpacked prior to starting-up. After removing the packaging make sure the device is in working order. If the product has defects, it should not be used until it is repaired.

The product is intended for use at home and commercial use and may not be used for other than intended use.

The manufacturer is not liable for damages resulting from not adhering to the rules contained in the user manual, therefore, we recommend to follow the aforementioned safety rules for operation and maintenance of the device. In this way you will ensure yourself safety and avoid causing damage to the device.

The manufacturer and the supplier are not liable for losses or damages arising out of the product, including financial or intangible losses, loss of profits, income, data, pleasure from use of the product or other products related with it - indirect, incidental or consequential loss or damage. The above provisions apply whether the loss or damage concerns:

1. Deterioration of quality or the lack of operation of the products or products related with it due to damage as well as the lack of access to the product when it is undergoing repair, which results in stoppage the loss of user's time or a break in business activity; 2. Improper results of operation of the product or products related with it;

3. It applies to losses and damages according to any legal category, including negligence and other losses, termination of a contract, expressed or implied guarantee and strict liability (even if the manufacturer or the supplier was notified about the possibility of occurrence of such damages).

Safety measures:

Particular attention at designing was directed to quality standards of the device where ensuring safety of operation is the most important factor.

The device must be secured against contact with caustic, staining and viscous fluids.

The device was designed in such a way that it restarts operation when power supply is restored after a break.

Attention! We recommend using protections to further protect the device from possible overvoltages in installations. Surge protectors are effective protection against accidental pass to the device voltages higher than the rated. Damages caused by pass the voltages higher than specified in manual, are not under warranty.

Turn off the device before transporting it.

Prior to connecting the device to a power source check whether the supplied voltage is consistent with rated voltage specified in the user manual.

Proper product disposal:

A marking of a crossed out waste bin indicates that the product may not be disposed together with other household waste in the entire EU. To avoid possible damage to the natural environment of health due to uncontrolled waste disposal, therefore, it should be handed over for recycling, propagating in this way sustainable use of natural resources.

To return a worn-out product, use a collection and disposal system of this type of equipment or contact a seller from whom it was purchased. He will then be recycled in an environmentally-friendly way.

MP-6/D is designed for listening to the outside sounds. The device has a differential (symmetrical) output, which allows to signal transmission via twisted-pair cable and also an asymmetrical output, to signal transmission via coaxial cable. The advantage of differential transmission of sound via UTP cable is elimination the interferences and hum noise generated at the cable. The asymmetrical signal can be obtained by connection between (-) power signal and one of the symmetrical output.





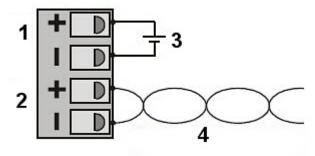


User Manual Code: MP-6/D AUDIO MODULE WITH DIFFERENTIAL OUTPUT **MP-6/D**

Bandwidth:	20 Hz 18 kHz
S/N ratio:	$\geq 60 \text{ dB}$
Operation area:	$5 \dots 150 \text{ m}^2$
Gain adjustment:	1
Power supply:	12 V DC
Current consumption:	10 mA
Signal transmission and power sending:	via twisted-pair cable up to 1200m (6dB attenuation)
Housing:	Metal
Dimensions:	Ø 12 x 35 mm
Weight:	0.009 kg
Manufacturer / Brand:	DELTA
Guarantee:	3 years



Differential output connecting:



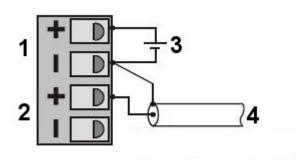
1) 12V

- 2) audio 3) Power adapter

4) twisted-pair cableAsymmetrical output connecting:








1) 12V

- 2) audio
- 3) Power adapter

4) shielded cable Module wires description:



1) 12V 2) audio Example of device mounting: Drill a hole Ø12mm:



Put the module in the hole. The microphone can not stick out over the surface:







Using twisted-pair cable connect the audio signal and power (free pair of wires can be used for example to video signal transmission):



Mounting and camouflage the module in the wall: Drill a hole Ø12mm:



DELTA-OPTI Monika Matysiak; https://www.delta.poznan.pl POL; 60-713 Poznań; Graniczna 10 e-mail: delta-opti@delta.poznan.pl; tel: +(48) 61 864 69 60

2024-04-26





Separate terminal and connect the computer twisted-pair cable (free pair of wires can be used to video signal transmission from camera):



Two elements of the terminal set one after the other and wrap with insulating tape to easily mounting in the hole:








Put the module in the wall hole:



View on the module in the wall:





DELTA-OPTI Monika Matysiak; https://www.delta.poznan.pl POL; 60-713 Poznań; Graniczna 10 e-mail: delta-opti@delta.poznan.pl; tel: +(48) 61 864 69 60

2024-04-26



Cut the end of the expansion plug Ø12mm:




 $Camouflage \ the \ module \ in \ the \ wall \ with \ the \ cut \ end \ of \ the \ expansion \ plug:$



View on the other wall side connection:







PACKAGE

Dimensions (L x W x H): 0x0x0 mm Gross Weight: 0 kg

