

User Manual

Code: OPV-1S
VIDEO OVERVOLTAGE LIMITER **OPV-1S** SYMMETRIC LINE

Warning!

Please read the user manual included in this work as it contains important information related with safety of installation and use of the device.

Only persons who read the user manual may use the device.

The user manual must be kept because it may be required in the future. The device is to be used exclusively for purposes specified in this user manual.

The device must be unpacked prior to starting-up. After removing the packaging make sure the device is in working order. If the product has defects, it should not be used until it is repaired.

The product is intended for use at home and commercial use and may not be used for other than intended use.

The manufacturer is not liable for damages resulting from not adhering to the rules contained in the user manual, therefore, we recommend to follow the aforementioned safety rules for operation and maintenance of the device. In this way you will ensure yourself safety and avoid causing damage to the device.

The manufacturer and the supplier are not liable for losses or damages arising out of the product, including financial or intangible losses, loss of profits, income, data, pleasure from use of the product or other products related with it - indirect, incidental or consequential loss or damage. The above provisions apply whether the loss or damage concerns:

- 1. Deterioration of quality or the lack of operation of the products or products related with it due to damage as well as the lack of access to the product when it is undergoing repair, which results in stoppage the loss of user's time or a break in business activity;
- 2. Improper results of operation of the product or products related with it;
- 3. It applies to losses and damages according to any legal category, including negligence and other losses, termination of a contract, expressed or implied guarantee and strict liability (even if the manufacturer or the supplier was notified about the possibility of occurrence of such damages).

Safety measures:

Particular attention at designing was directed to quality standards of the device where ensuring safety of operation is the most important factor.

The device must be secured against contact with caustic, staining and viscous fluids.

The device was designed in such a way that it restarts operation when power supply is restored after a break.

Attention! We recommend using protections to further protect the device from possible overvoltages in installations. Surge protectors are effective protection against accidental pass to the device voltages higher than the rated. Damages caused by pass the voltages higher than specified in manual, are not under warranty.

Turn off the device before transporting it.

Prior to connecting the device to a power source check whether the supplied voltage is consistent with rated voltage specified in the user manual.

Proper product disposal:

A marking of a crossed out waste bin indicates that the product may not be disposed together with other household waste in the entire EU. To avoid possible damage to the natural environment of health due to uncontrolled waste disposal, therefore, it should be handed over for recycling, propagating in this way sustainable use of natural resources.

To return a worn-out product, use a collection and disposal system of this type of equipment or contact a seller from whom it was purchased. He will then be recycled in an environmentally-friendly way.

Our statistics collected from many years of service show that about 25 percent of damages of electronic equipment was caused by overvoltages. The OPV-1S overvoltage limiter effectively protects signal line carrying away the stroke current to the ground, due to above provides adequate overvoltage protection for electronic devices.

Device is designed for applications with differential video signal transmission via twisted-pair cable. The OPV-1S does not affect signal quality and is a passive device, no supplying is required. Ultra-high-speed switching diodes of large admission power have been applied in the device. If there is a voltage over 2.4V between the signal line and the ground, the diodes will short close the circuit instantly, eliminating the device damage. The OPV-1S can be also used to digital recorders and capture cards protection.

ATTENTION! Before installation please read the following instructions.

The OPV-1S should be connected to good quality grounding installation. The limiter should be placed as near as possible to the guarded appliance.





2024-04-27 OPV-1S 1/-



User Manual Code: OPV-1S VIDEO OVERVOLTAGE LIMITER OPV-1S SYMMETRIC LINE

Standard:	• AHD - 5 Mpx, • HD-CVI - 8 Mpx 4K UHD, • HD-TVI - 5 Mpx, • CVBS - PAL / NTSC
Protected line:	Symmetric
Threshold voltage:	> 2.4 V (wire/wire) > 18.4 V (wire/ground)
Maximum stroke current:	30 A (t=8.3ms)
Reaction time:	15 ns
Grounding:	Indirect grounding, via diode
Input socket type:	Cable terminals
Output socket type:	Cable terminals
Operation temp:	- 50 55 °C
Permissible relative humidity:	< 95 %
Weight:	0.014 g
Manufacturer / Brand:	DELTA
Guarantee:	3 years

Internal view:



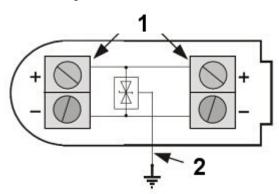


User Manual

Code: OPV-1S VIDEO OVERVOLTAGE LIMITER **OPV-1S** SYMMETRIC LINE

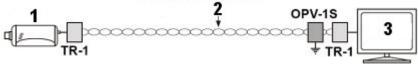


Connection diagram:



- 1) cable terminals
- 2) grounding cable

On the following schematic diagram the OPV-1S device is used to protect the monitor:



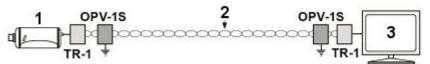
- 1) Camera
- 2) Twisted-pair cable
- 3) Monitor

In order to fully protect all equipment connected to video lines against overvoltages, this application is recommended:



User Manual

Code: OPV-1S VIDEO OVERVOLTAGE LIMITER **OPV-1S** SYMMETRIC LINE



- 1) Camera
- 2) Twisted-pair cable
- 3) Monitor

PACKAGE

Dimensions (L x W x H): 0x0x0 mm Gross Weight: 0 kg